RiskManagement™
for the Orthodontic Practitioner

Version: ***1.5***

Installation Instructions

Please be aware that this version of Risk Management is only compatible with the following operating systems – Windows 2000, Windows XP Home, Windows XP Professional and Windows Server 2003.

1. Insert the CD into the computer. This will automatically start the InstallShield Wizard.

2. The first window that appears is the Risk Management License window. Review the information and then click **Yes** to accept the agreement.

3. The Risk Management ReadMe window will appear. Review the information and then click **Next** to proceed with the installation.

4. Files will begin to copy to the hard drive and you will see the progress bar move toward 100%.

5. At the end of the installation choose **Yes** to Restart and then click the **Finish** button.

6. Double click on the desktop icon after the computer has been restarted. Click the **Authorize** button on the Splash Screen to launch the Authorization window.

7. Fill in the form, print it and fax it to 205-822-2714 or contact the GAC TechnoCenter by phone or email. You will receive a Product Key that will authorize you to run the software. Enter the Product Key that GAC provides and click Authorize.

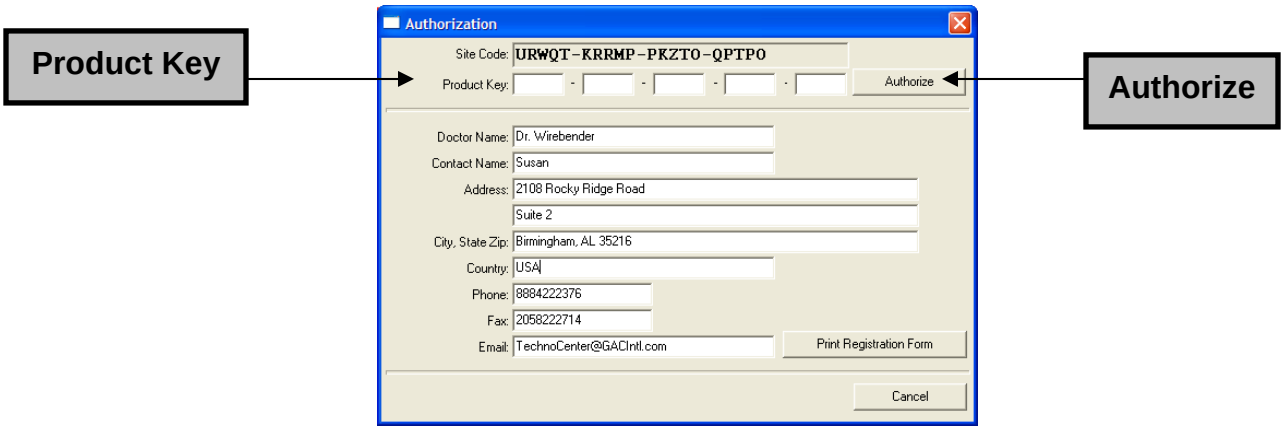

If you have any questions please call the GAC TechnoCenter at 888-422-2376.

TechnoCenter®
GAC orthodontic software solutions

DENTSPLY GAC

117 Gemini Circle, Suite 403 ● Birmingham, AL 35209 ● 888-422-2376 ● Fax: 205-945-8932
www.gactechnocenter.com ● e-mail: technocenter@gacintl.com

Rev. 04.2008

General Program Instructions

- **From the desktop, double click on the icon to launch the program.**
- **Enter your name and password. This will begin the program.**
- **Go through each Chapter and take the Session Review Quizzes. You may take these more than once. At the end of all the sessions you can take the Final Exam.**
- **All Risk Management Administrative tasks are performed through the Start menu. Click on Start, Programs, Risk Management, Tools, and Risk Management Administrator. This will give you access to student records.**
- **Please call GAC TechnoCenter at 1-888-422-2376 with any technical support questions.**
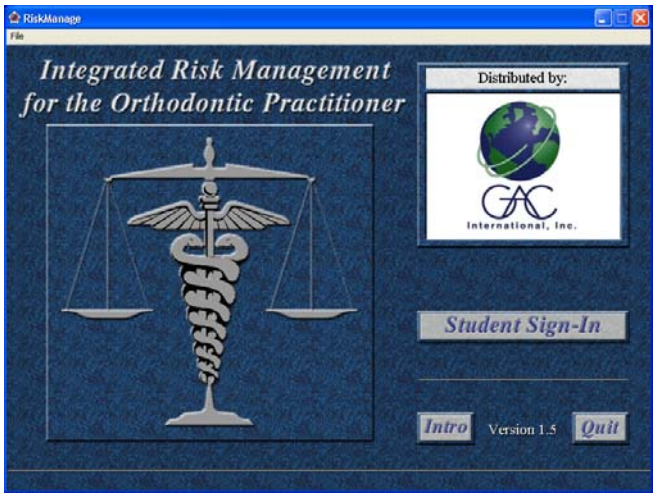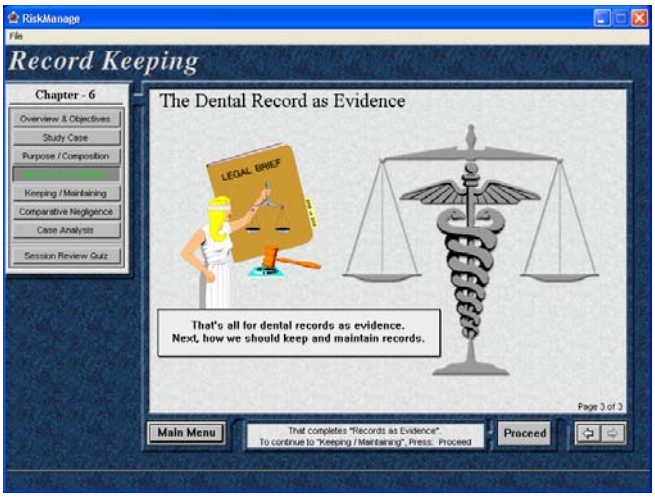
The views expressed in the Risk Management™ for the Orthodontic Practitioner software created by Dr. Laurance Jerrold are solely those of the author and do not represent, in any way, those of GAC or its affiliates, including but not limited to DENTSPLY International Inc. (DII), its officers or employees. GAC/DII shall not accept any legal responsibility for the accuracy of, nor make any warranty, expressed and/or implied with respect to the contents and/or the views expressed by the author or the procedures outlined in such software.